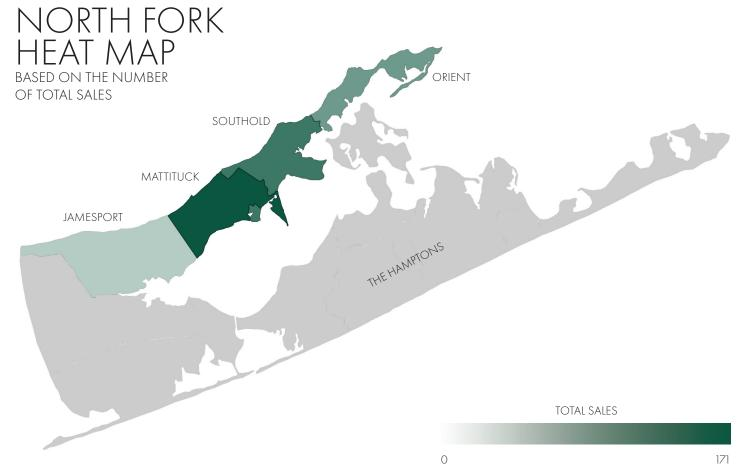


"The first six months of 2020 displayed the tremendous resilience of North Fork Real Estate. Considering we were in COVID lockdown for about two months and viewings and businesses came to a screeching halt, the numbers are impressive. Let's read this report from the bottom up. Looking at All North Fork Markets Combined, you see the first half of 2020 was on par with the first half of 2019. The Number of Home sales was flat at 171 and the Median Home Sales Price ticked up 2%. Overall, the Total Home Sales Volume dipped -3.9%. One notable change was the \$1 M - \$1.99M range which rose nearly 16%. Projecting forward, I can say with confidence the 3rd Q will be a vastly better report. The wild card, of course, is a second wave. Stay safe."

Judi Desiderio, CEO | JD@TCHamptons.com | 631.324.8080

H FORK		# OF HOME SALES	TOTAL HOME SALES VOLUME	MEDIAN HOME SALES PRICE	# SALES UNDER \$500K	# SALES \$500K - \$999K	# SALES \$1M - \$1.99M	# SALES \$2M - \$3.49M	# SALES \$3.5M - \$4.99M	# SALES \$5M+
∓ 000	Mid-Year 2020	171	119,657,539	588,000	64	81	22	4	-	-
E NOR	CHANGE	-	-3.86%	+2.04%	+12.28%	-10.00%	+15.79%	-20.00%	-	-
HE ALL	Mid-Year 2019	171	124,466,685	576,250	57	90	19	5	-	-



To view all reports visit: https://www.townandcountryhamptons.com/market-reports

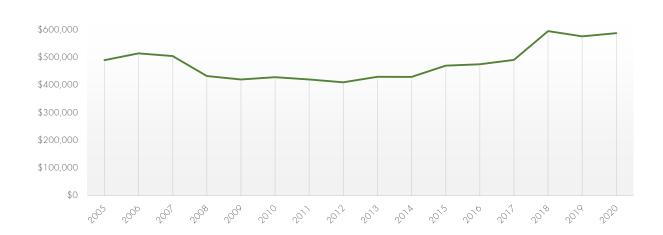
All information is deemed reliable and correct. Information is subject to errors, omissions and withdrawal without prior notice. (Source: The Real Estate Report Inc.)



GREENPORT

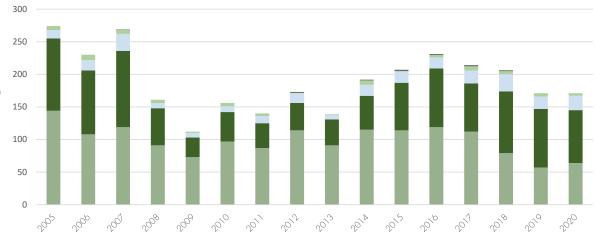


MEDIAN HOME SALES PRICE

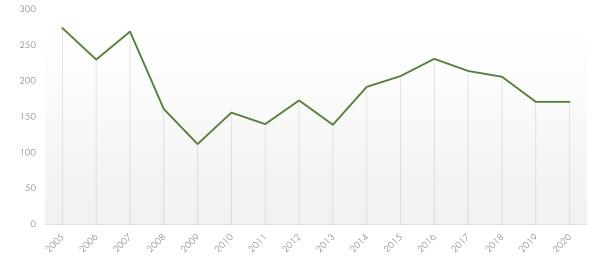


SALES TRENDS





TOTAL # OF HOME SALES



To view all reports visit: https://www.townandcountryhamptons.com/market-reports

All information is deemed reliable and correct. Information is subject to errors, omissions and withdrawal without prior notice. (Source: The Real Estate Report Inc.)







AMESPORT & MATTITUCK

MEDIAN

"Mattituck (which includes Laurel and Cutchogue) was relatively flat on the three criteria monitored by Town & Country Real Estate. Three of the four highest price home sales were in Mattituck. Jamesport (which includes Aquebogue, Baiting Hollow, and South Jamesport) did not experience the same activity as the further east North Fork markets. There were -34.3% fewer home sales, which in turn reduced the Total Home Sales Volume by -34.6%. The Median Home Sales Price fell to \$400,000 from \$450,000."

SALES

Judi Desiderio, CEO | JD@TCHamptons.com | 631.324.8080

SALES

SALES

RT 5, BAITIN 1ESPORT		HOME SALES	HOME SALES VOLUME	HOME SALES PRICE	UNDER \$500K	\$500K - \$999K	\$1M - \$1.99M	\$2M - \$3.49M	\$3.5M - \$4.99M	# SALES \$5M+
JAMESPORT INCLUDES AQUEBOGUE, BAITING HOLLOW, SOUTH JAMESPORT	Mid-Year 2020	23	10,918,500	400,000	17	5	1	-	-	-
JAME DES AQU IOW, SC	CHANGE	-34.29%	-34.57%	-11.11%	-22.73%	-61.54%	-	-	-	-
INCLU	Mid-Year 2019	35	16,686,593	450,000	22	13	-	-	-	-
× = =		# OF HOME SALES	TOTAL HOME SALES VOLUME	MEDIAN HOME SALES PRICE	# SALES UNDER \$500K	# SALES \$500K - \$999K	# SALES \$1M - \$1.99M	# SALES \$2M - \$3.49M	# SALES \$3.5M - \$4.99M	# SALES \$5M+
FITUCK DES LAUREL JTCHOGUE	Mid-Year 2020	НОМЕ	HOME SALES	HOME SALES	UNDER	\$500K -	\$1M -	\$2M -	\$3.5M -	
MATTITUCK INCUDES LAUREL AND CUTCHOGUE		HOME SALES	HOME SALES VOLUME	HOME SALES PRICE	UNDER \$500K	\$500K - \$999K	\$1M - \$1.99M	\$2M - \$3.49M	\$3.5M -	

To view all reports visit: https://www.townandcountryhamptons.com/market-reports



EAST HAMPTON

SOUTHAMPTON

MATTITUCK

SALES

SALES

GREENPORT

TOWNANDCOUNTRYHAMPTONS COM





SOUTHOLD & ORIENT

"Southold (which includes New Suffolk and Peconic) was the top producer with 27.5% more home sales. However, there was a marked slide of -8.9% on the Median Home Sales Price from \$647,500 in 2019 to \$590,000 in 2020, same period. Orient (which includes East Marion and Greenport) had more sales under \$1 M and less over \$1 M year-over-year."

SALES

SALES

SALES

Judi Desiderio, CEO | JD@TCHamptons.com | 631.324.8080

SALES

SALES

OH CHANGE		HOME SALES	HOME SALES VOLUME	HOME SALES PRICE	under \$500K	\$500K - \$999K	\$1M - \$1.99M	\$2M - \$3.49M	\$3.5M - \$4.99M	# 3ALE3 \$5M+
JTHOLD S NEW SUFFOLK PECONIC	Mid-Year 2020	51	36,534,594	590,000	18	25	8	-	-	-
SOU- INCLUDES I	CHANGE	+27.50%	+10.70%	-8.88%	+125.00%	+4.17%	+14.29%	-100.00%	-	-
∠	Mid-Year 2019	40	33,002,083	647,500	8	24	7	1	-	-
Z NO N		# OF HOME SALES	TOTAL HOME SALES VOLUME	MEDIAN HOME SALES PRICE	# SALES UNDER \$500K	# SALES \$500K - \$999K	# SALES \$1M - \$1.99M	# SALES \$2M - \$3.49M	# SALES \$3.5M - \$4.99M	# SALES \$5M+
. IENT EAST MARION REENPORT	Mid-Year 2020	НОМЕ	HOME SALES	HOME SALES	UNDER	\$500K -	\$1M -	\$2M -	\$3.5M -	
ORIENT INCLUDES EAST MARION AND GREENPORT		HOME SALES	HOME SALES VOLUME	HOME SALES PRICE	UNDER \$500K	\$500K - \$999K	\$1M - \$1.99M	\$2M -	\$3.5M -	

To view all reports visit: https://www.townandcountryhamptons.com/market-reports

All information is deemed reliable and correct. Information is subject to errors, omissions and withdrawal without prior notice. (Source: The Real Estate Report Inc.)



EAST HAMPTON

BRIDGEHAMPTON

SOUTHAMPTON

WESTHAMPTON BEACH

MATTITUCK

MONTAUK

GREENPORT

TOWNANDCOUNTRYHAMPTONS.COM