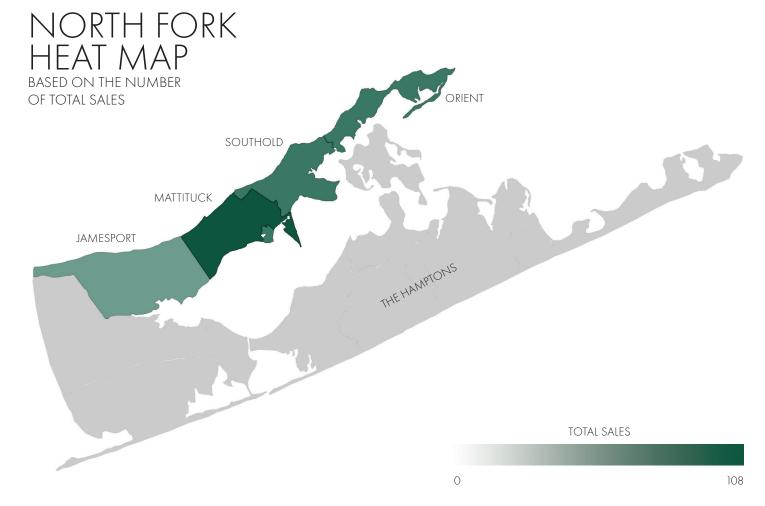


"The 3rd Quarter of 2020 North Fork Home Sales experienced a tremendous increase in activity — much of which continues through today. Looking at All North Fork Markets Combined, and the strong 3rd Quarter Home Sales report activity is confirmed! The Total Home Sales Volume grew an impressive +38% with +20% more home Sales and an +18% increase in Median Home Sales Price. All price ranges experienced gains except the under \$500K, which undoubtedly is due to lack of inventory. Our North Fork offices continue to report brisk Home Sales activity which should result in an even more dazzling 4th Quarter 2020 report."

Judi Desiderio, CEO | JD@TCHamptons.com | 631.324.8080

THE NORTH FORK ALL MARKETS COMBINED		# OF HOME SALES	TOTAL HOME SALES VOLUME	MEDIAN HOME SALES PRICE	# SALES UNDER \$500K	# SALES \$500K - \$999K	# SALES \$1M - \$1.99M	# SALES \$2M - \$3.49M	# SALES \$3.5M - \$4.99M	# SALES \$5M+
	3Q 2020	108	83,708,557	677,000	23	69	14	2	-	-
	CHANGE	+20%	+38.39%	+17.74%	-21%	+41%	+27%	+100%	-	-
	3Q 2019	90	60,486,833	575,000	29	49	11	1	-	-



To view all reports visit: https://www.townandcountryhamptons.com/market-reports

EAST HAMPTON



BRIDGEHAMPTON

SOUTHAMPTON

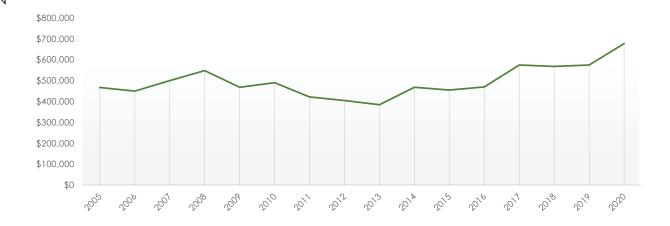
MATTITUCK

GREENPORT

TOWNANDCOUNTRYHAMPTONS COM

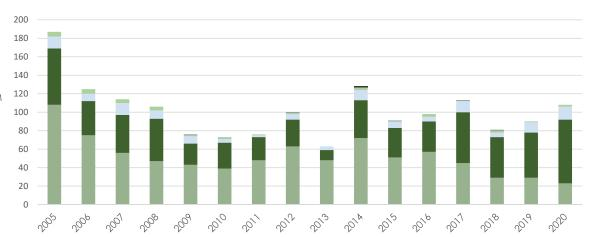




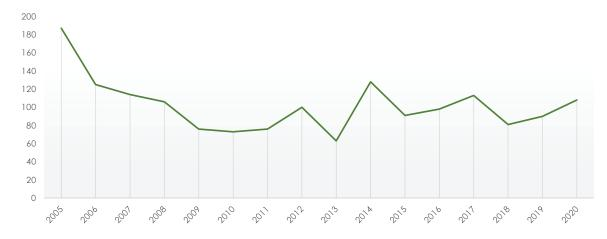


#### **SALES** TRENDS





TOTAL # OF HOME **SALES** 



To view all reports visit: https://www.townandcountryhamptons.com/market-reports







#### MESPORT & MATTITUCK

MEDIAN

"Mattituck, which includes Laurel and Cutchogue, was rocking!!! A whopping 83% increase in the Number of Home sales and 86% gain in Total Home Sales Volume. The North Fork's highest priced home sales included 5775 Nassau Point Road at \$3,115,000 and 770 Old Salt Road, Mattituck at \$2,875,000. Jamesport, which includes Aquebogue, Baiting Hollow and South Jamesport, had a 13% increase in Median Home Sales Price but 20% fewer Number of Home Sales. Most likely more a result of lack of inventory, rather than a pullback in demand."

# SALES

# SALES

# SALES

Judi Desiderio, CEO | JD@TCHamptons.com | 631.324.8080

# SALES

JAMESPORT NCLUDES AQUEBOGUE, BAITING HOLLOW, SOUTH JAMESPORT		HOME SALES	HOME SALES VOLUME	HOME SALES PRICE	UNDER \$500K	\$500K - \$999K	\$1M - \$1.99M	\$2M - \$3.49M	\$3.5M - \$4.99M	# SALES \$5M+
	3Q 2020	16	9,519,500	543,750	7	8	1	-	-	-
	CHANGE	-20%	-1.45%	+13.28%	-30%	-20%	-	-	-	-
INCLU	3Q 2019	20	9,659,078	480,000	10	10	-	-	-	-
<b>~</b> = = -										
<b>×</b> 13 30		# OF HOME SALES	TOTAL HOME SALES VOLUME	MEDIAN HOME SALES PRICE	# SALES UNDER \$500K	# SALES \$500K - \$999K	# SALES \$1 M - \$1.99M	# SALES \$2M - \$3.49M	# SALES \$3.5M - \$4.99M	# SALES \$5M+
FITUCK BESTAUREL JTCHOGUE	3Q 2020	НОМЕ	HOME SALES	HOME SALES	UNDER	\$500K -	\$1M -	\$2M -	\$3.5M -	
MATTITUCK INCLUDES LAUREL AND CUTCHOGUE	3Q 2020 CHANGE	HOME SALES	HOME SALES VOLUME	HOME SALES PRICE	UNDER \$500K	\$500K - \$999K	\$1M - \$1.99M	\$2M - \$3.49M	\$3.5M -	

To view all reports visit: https://www.townandcountryhamptons.com/market-reports



MONTAUK





#### SOUTHOLD & ORIENT

TOTAL

HOME SALES

"Southold, which includes New Suffolk and Peconic, logged the highest Median Home Sales price at \$845,000. This was a 43% leap from the prior year same quarter. Orient, which includes East Marion and Greenport, was the only North Fork market to see gains in all 3 criteria monitored by Town & Country -+33 more homes traded hands, resulting in a +37% increase in Total Home Sales Volume and a +10.3% bump up in Median Home Sales Price."

# SALES

# SALES

# SALES

MEDIAN

HOME SAIES

Judi Desiderio, CEO | JD@TCHamptons.com | 631.324.8080

# SALES

# SALES

# SALES

O. H. C.		SALES	VOLUME	PRICE	\$500K	\$999K	\$1.99M	\$3.49M	\$4.99M	\$5M+
SOUTHOLD INCLUDES NEW SUFFOLK AND PECONIC	3Q 2020	26	25,160,800	845,000	-	18	8	-	-	-
	CHANGE	- 10%	+17.78%	+43.22%	- 100%	+29%	+100%	- 100%	-	-
	3Q 2019	29	21,363,000	590,000	10	14	4	1	-	-
RION		# OF HOME SALES	TOTAL HOME SALES VOLUME	MEDIAN HOME SALES PRICE	# SALES UNDER \$500K	# SALES \$500K - \$999K	# SALES \$1M - \$1.99M	# SALES \$2M - \$3.49M	# SALES \$3.5M - \$4.99M	# SALES \$5M+
EAST MA	3Q 2020	24	16,690,000	631,500	3	20	1	-	-	-
ORIENT INCLUDES EAST MARION AND GREENPORT	CHANGE	+33%	+37.35%	+10.31%	-25%	+67%	-50%	-	-	-
≟	3Q 2019	18	12,151,000	572,500	4	12	2	-	-	-

To view all reports visit: https://www.townandcountryhamptons.com/market-reports

# OF

All information is deemed reliable and correct. Information is subject to errors, omissions and withdrawal without prior notice. (Source: The Real Estate Report Inc.)



MATTITUCK